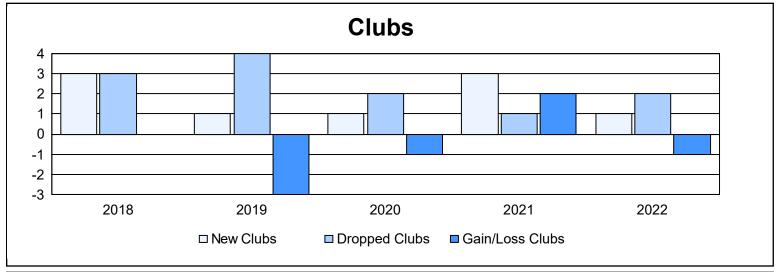
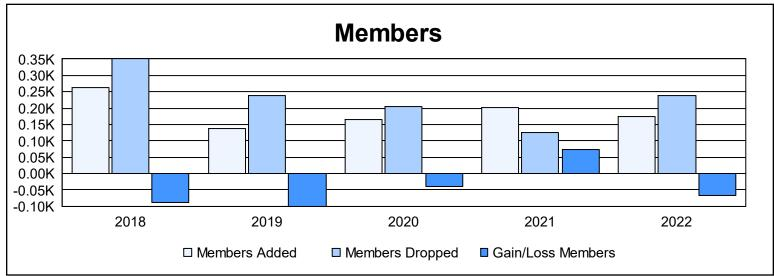
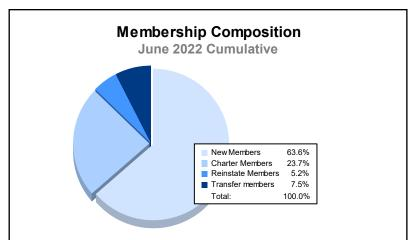
District 4 C3

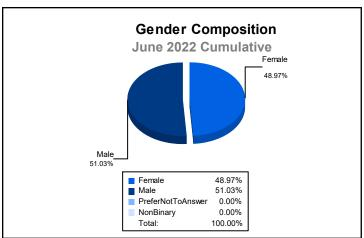
As of June 2022 Cumulative

Year	New Clubs	Dropped Clubs	Gain/ Loss Clubs	New Members	Charter Members	Reinstate Members	Transfer Members	Total Member Added	Total Members Dropped	Gain/ Loss Members
2017-2018	3	3	0	147	78	18	20	263	350	-87
2018-2019	1	4	-3	86	21	19	13	139	239	-100
2019-2020	1	2	-1	87	41	13	24	165	205	-40
2020-2021	3	1	2	104	86	6	5	201	126	75
2021-2022	1	2	-1	110	41	9	13	173	239	-66
Average	2	2	-1	107	53	13	15	188	232	-44









MBR0065 Page 2 of 2 9/12/2022 2:34:13PM